


L2+ 24-Port 10/100/1000T Ultra PoE + 4-Port 10G SFP+ Managed Switch with LCD Touch Screen (400W/600W)



Amazing Ultra PoE Managed Switches with Advanced L2+/L4 Switching and Security

PLANET GS-5220-24UP4XV(R) and GS-5220-24UP4XV(R) are cost-optimized, 1.25U, Gigabit Ultra PoE Managed Switches with LCD Touch Screen featuring PLANET intelligent PoE functions to improve the availability of critical business applications. They provide IPv6/IPv4 dual stack management and built-in L2+/L4 Gigabit switching engine along with 24 10/100/1000BASE-T ports featuring 75-watt Ultra PoE and 4 additional 10Gigabit SFP+ ports. With a total power budget of up to 400/600 watts for different kinds of PoE applications, the GS-5220-24UP4XV(R) and GS-5220-24UPL4XV(R) provide a quick, safe and cost-effective ultra PoE network solution for small businesses and enterprises.



Smart and Intuitive LCD Control

PLANET unique Smart LCD PoE Switches provide intuitive touch panel on its front panel that facilitates the Ethernet management and PoE PD management. They greatly promote management efficiency in large-scale network, such as enterprises, hotels, shopping malls, government buildings, and other public areas, and feature the following special management and status functions:

- IP address, VLAN and QoS configuration
- PoE management and status
- Port management and status/SFP information
- Troubleshooting: cable diagnostic and remote IP ping
- Maintenance: reboot, factory default and save configuration

Physical Port

- 24 10/100/1000BASE-T Gigabit RJ45 copper ports with 24-port IEEE 802.3af/at/bt Ultra PoE injector
- 4 10GBASE-SR/LR SFP+ slots, compatible with 1000BASE-SX/LX/BX SFP
- · RJ45 console interface for switch basic management and setup

Power over Ethernet

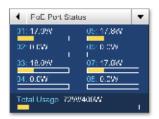
- Complies with IEEE 802.3at Power over Ethernet Plus, endspan/mid-span PSE
- Backward compatible with IEEE 802.3af Power over Ethernet
- Up to 24 ports of IEEE 802.3af/IEEE 802.3at/IEEE 802.3bt ultra PoE devices powered
- · Supports PoE power up to 75 watts for each ultra PoE port
- · Auto detects powered device (PD)
- · Circuit protection prevents power interference between ports
- · Remote power feeding up to 100 meters
- PoE management
 - Total PoE power budget control
 - Per port PoE function enable/disable
 - PoE admin-mode control
 - PoE port power feeding priority
 - Per PoE port power limitation
 - PD classification detection
 - Temperature threshold control
 - PD alive check
 - PoE schedule

Layer 2 Features

- Prevents packet loss with back pressure (half-duplex) and IEEE 802.3x pause frame flow control (full-duplex)
- High performance of Store-and-Forward architecture and runt/ CRC filtering eliminates erroneous packets to optimize the network bandwidth
- Storm Control support
 - Broadcast/Multicast/Unknown unicast
- · Supports VLAN
- IEEE 802.1Q tagged VLAN
 - Up to 255 VLANs groups, out of 4094 VLAN IDs
 - Supports provider bridging (VLAN Q-in-Q, IEEE 802.1ad)
 - Private VLAN Edge (PVE)
 - Protocol-based VLAN
 - MAC-based VLAN
 - Voice VLAN
- · Supports Spanning Tree Protocol
 - IEEE 802.1D Spanning Tree Protocol













Convenient and Smart ONVIF Devices with Detection Feature

PLANET has newly developed an awesome feature -- ONVIF Support -- which is specifically designed for co-operating with Video IP Surveillances. From the GS-5220-24UP4XV(R) and GS-5220-24UPL4XV(R) GUI, clients just need one click to search and show all of the ONVIF devices via network application. In addition, clients can upload floor images into switch and allows for deploying location of surveillance devices for easier inspection and planning. Moreover, clients can get real-time surveillance's information and online/offline status, and also allows PoE reboot control from GUI.





- IEEE 802.1w Rapid Spanning Tree Protocol
- IEEE 802.1s Multiple Spanning Tree Protocol, spanning tree by VLAN
- BPDU Guard
- · Supports Link Aggregation
 - 802.3ad Link Aggregation Control Protocol (LACP)
 - Cisco ether-channel (static trunk)
 - Maximum 14 trunk groups, up to 4 ports per trunk group
 - Up to 80Gbps bandwidth (full duplex mode)
- Provides port mirror (many-to-1)
- Port mirroring to monitor the incoming or outgoing traffic on a particular port
- · Loop protection to avoid broadcast loops

Layer 3 Features

- · IP interfaces (Max. 8 VLAN interfaces)
- · Routing table (Max. 32 routing entries)
- Routing Protocols (IPv4/IPv6 software static routing)

Quality of Service

- Ingress Shaper and Egress Rate Limit per port bandwidth control
- · 8 priority queues on all switch ports
- · Traffic classification
 - IEEE 802.1p CoS
 - TOS/DSCP/IP precedence of IPv4/IPv6 packets
 - IP TCP/UDP port number
 - Typical network application
- · Strict priority and Weighted Round Robin (WRR) CoS policies
- · Supports QoS and In/Out bandwidth control on each port
- Traffic-policing on the switch port
- DSCP remarking

Multicast

- Supports IGMP snooping v1, v2 and v3
- Supports MLD snooping v1 and v2
- · Querier mode support
- · IGMP snooping port filtering
- · MLD snooping port filtering
- Multicast VLAN Registration (MVR) support

Security

- Authentication
 - IEEE 802.1x port-based/MAC-based network access authentication
 - Built-in RADIUS client to cooperate with the RADIUS servers
 - TACACS+ login users access authentication
 - RADIUS/TACACS+ users access authentication
- · Access Control List
 - IP-based Access Control List (ACL)
 - MAC-based Access Control List
- · Source MAC/IP address binding
- · DHCP Snooping to filter untrusted DHCP messages
- Dynamic ARP Inspection discards ARP packets with invalid



75 Watts of Power over 4-pair UTP

The GS-5220-24UP4XV(R) and GS-5220-24UPL4XV(R) ultra PoE solutions adopt the IEEE 802.3at/af standard. Instead of delivering power over 2-pair twisted UTP – be it end-span (Pins 1,2,3 and 6) or mid-span (Pins 4,5,7 and 8), they provide the capability to source up to 75 watts of power by using all the four pairs of standard Cat.5e/6 Ethernet cabling. In the new 4-pair system, two PSE controllers will be used to power both the data pairs and the spare pairs. It can offer more PoE applications, such as:

- PoE PTZ speed dome
- Any network device that needs higher PoE power to work normally
- Thin-client
- AIO (All-in-One) touch PC
- Remote digital signage display



Watts

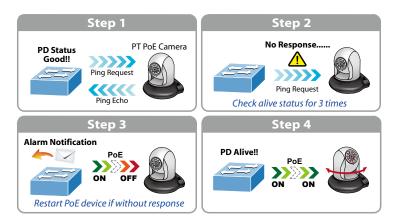
Built-in Unique PoE Functions for Powered Devices Management

Being the managed PoE switches for surveillance, wireless and VoIP networks, the GS-5220-24UP4XV(R) and GS-5220-24UPL4XV(R) feature the following special PoE management functions:

- PD alive check
- Scheduled power recycling
- PoE schedule
- PoE usage monitoring

Intelligent Powered Device Alive Check

The GS-5220-24UP4XV(R) and GS-5220-24UPL4XV(R) can be configured to monitor connected PD (powered device) status in real time via ping action. Once the PD stops working and responding, the GS-5220-24UP4XV(R) and GS-5220-24UPL4XV(R) will resume the PoE port power and bring the PD back to work. They will greatly enhance the network reliability through the PoE port resetting the PD's power source and reducing administrator management burden.



MAC address to IP address binding

- · IP Source Guard prevents IP spoofing attacks
- IP address access management to prevent unauthorized intruder

Management

- IPv4 and IPv6 dual stack management
- · Switch Management Interfaces
 - Console/Telnet Command Line Interface
 - Web switch management
 - SNMP v1, v2c, and v3 switch management
 - SSH/SSL secure access
 - 2.4-inch color LCD touch screen
- · IPv6 IP address/NTP/DNS management
- · Built-in Trivial File Transfer Protocol (TFTP) client
- · BOOTP and DHCP for IP address assignment
- · System Maintenance
 - Firmware upload/download via HTTP/TFTP
 - Reset button for system reboot or reset to factory default
 - Dual images
- DHCP Relay
- DHCP Option 82
- · User Privilege levels control
- · NTP (Network Time Protocol)
- Link Layer Discovery Protocol (LLDP) and LLDP-MED
- Network Diagnostic
 - ICMPv6/ICMPv4 remote ping
 - Cable diagnostic technology provides the mechanism to detect and report potential cabling issues
- SMTP/Syslog remote alarm
- Four RMON groups (history, statistics, alarms and events)
- SNMP trap for interface Link Up and Link Down notification
- System Log
- · PLANET Smart Discovery Utility for deployment management
- · Smart fan with speed control

Redundant Power System (GS-5220-24UP(L)4XVR)

- Redundant 100~240V AC/36-60V DC dual power
- · Active-active redundant power failure protection
- · Backup of catastrophic power failure on one supply
- · Fault tolerance and resilience



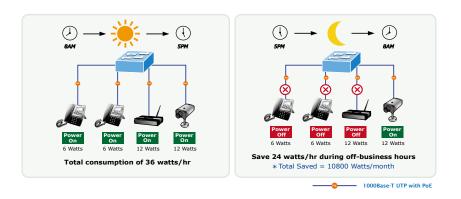
Scheduled Power Recycling

The GS-5220-24UP4XV(R) and GS-5220-24UPL4XV(R) allow each of the connected PoE IP cameras or PoE wireless access points to reboot at a specified time each week. Therefore, they will reduce the chance of IP camera or AP crash resulting from buffer overflow.



PoE Schedule for Energy Saving

Under the trend of energy saving worldwide and contributing to environmental protection, the GS-5220-24UP4XV and GS-5220-24UP4XVR can effectively control the power supply besides their capability of giving high watts power. The "PoE schedule" function helps you to enable or disable PoE power feeding for each PoE port during specified time intervals and it is a powerful function to help SMBs or enterprises save power and money. It also increases security by powering off PDs that should not be in use during non-business hours.



PoE Usage Monitoring

Via the power usage chart in the web management interface, the GS-5220-24UP4XV(R) and GS-5220-24UPL4XV(R) enable the administrator to monitor the status of the power usage of the connected PDs in real time. Thus, it greatly enhances the management efficiency of the facilities.

Cost-effective 10Gbps Uplink Capacity

10G Ethernet is a big leap in the evolution of Ethernet. The four 10G SFP+ slots of the GS-5220-24UP4XV(R) and GS-5220-24UPL4XV(R) support dual-speed 10GBASE-SR/LR or 1000BASE-SX/LX, meaning the administrator now can flexibly choose the suitable SFP/SFP+ transceiver according to the transmission distance or the transmission speed required to extend the network efficiently. They greatly support SMB network to achieve the maximum performance of 10Gbps in a cost-effective way because the 10GbE interface usually could be available in Layer 3 Switch but Layer 3 Switch could be too expensive to SMBs.

Redundant AC/DC Power Supply to Ensure Continuous Operation

The GS-5220-24UP4XVR and GS-5220-24UPL4XVR are particularly equipped with one 100~240V AC power supply unit and one 36~60V DC power supply unit to provide an enhanced reliable and scalable redundant power supply. The continuous power system is specifically designed to fulfill the demands of high-tech facilities requiring the highest power integrity. With the 36~60V DC power supply, the GS-5220-24UP4XVR and GS-5220-24UPL4XVR are able to act as a telecom-level device that can be located in the electronic room.



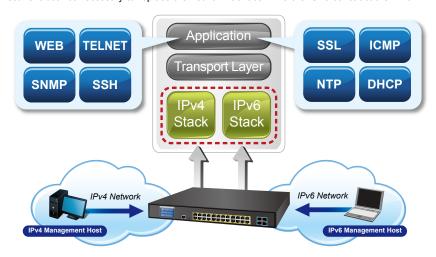


Environment-friendly, Smart Fan Design for Silent Operation

The GS-5220-24UP4XV(R) and GS-5220-24UPL4XV(R) feature a 19-inch metal housing, a low noise design and an effective ventilation system. It supports the smart fan technology that automatically controls the speed of the built-in fan to reduce noise and maintain the temperature of the PoE switch for optimal power output capability. The GS-5220-24UP4XV(R) and GS-5220-24UPL4XV(R) are able to operate reliably, stably and quietly in any environment without affecting its performance.

Solution for IPv6 Networking

By supporting IPv6/IPv4 dual stack and plenty of management functions with easy and friendly user interfaces, the GS-5220-24UP4XV(R) and GS-5220-24UPL4XV(R) are the best choices for IP surveillance, VoIP and wireless service providers to deploy the IPv6 network. It also helps the SMBs to step in the IPv6 era with the lowest investment but not necessary to replace the network facilities while the ISPs construct the IPv6 FTTx edge network.



IPv4 and IPv6 VLAN Routing for Secure and Flexible Management

To help customers stay on top of their businesses, the GS-5220 switch series not only provides ultra high transmission performance and excellent Layer 2 technologies, but also offers IPv4/IPv6 VLAN routing feature which allows to cross over different VLANs and different IP addresses for the purpose of having a highly-secure, flexible management and simpler networking application.

Robust Layer 2 Features

The GS-5220 series can be programmed for advanced switch management functions, such as dynamic port link aggregation, Q-in-Q VLAN, Multiple Spanning Tree Protocol (MSTP), Layer 2/4 QoS, bandwidth control and IGMP/MLD snooping. The SGS-5220 series allows the operation of a high-speed trunk combining multiple ports. It consists of a maximum of 14 trunk groups with 4 ports for each group, and supports connection fail-over as well.



Powerful Security

The GS-5220 series offers a comprehensive Layer 2 to Layer 4 access control list (ACL) for enforcing security to the edge. It can be used to restrict to network access by denying packets based on source and destination IP address, TCP/UDP port number or defined typical network applications. Its protection mechanism also comprises 802.1x Port-based and MAC-based user and device authentication. With the private VLAN function, communication between edge ports can be prevented to ensure user privacy.

Enhanced Security and Traffic Control

The GS-5220 series also provides DHCP Snooping, IP Source Guard and Dynamic ARP Inspection functions to prevent IP snooping from attack and discard ARP packets with invalid MAC address. The network administrator can now construct highly-secure corporate networks with considerably less time and effort than before.



User-friendly Secure Management

For efficient management, the GS-5220 managed switch series is equipped with console, web and SNMP management interfaces. With the built-in web-based management interface, the GS-5220 series offers an easy-to-use, platform independent management and configuration facility. The GS-5220 series supports SNMP and it can be managed via any management software based on the standard SNMP v1 or v2 Protocol. For reducing product learning time, the GS-5220 series offers Cisco-like command via Telnet or console port and customer doesn't need to learn new command from these switches. Moreover, the GS-5220 series offers the remotely secure management by supporting SSH, SSL and SNMP v3 connection where the packet content can be encrypted at each session.



Intelligent SFP/SFP+ Diagnosis Mechanism

The GS-5220-24UP4XV(R) and GS-5220-24UPL4XV(R) support SFP-DDM (Digital Diagnostic Monitor) function that greatly helps network administrator to easily monitor real-time parameters of the SFP and SFP+ transceivers, such as optical output power, optical input power, temperature, laser bias current, and transceiver supply voltage.

Digital Diagnostic Monitor (DDM)

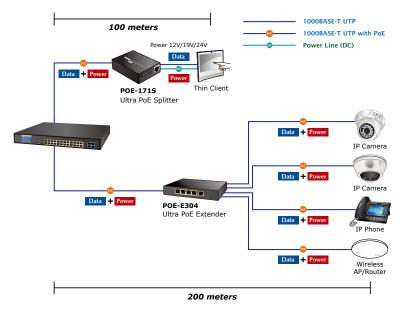




Applications

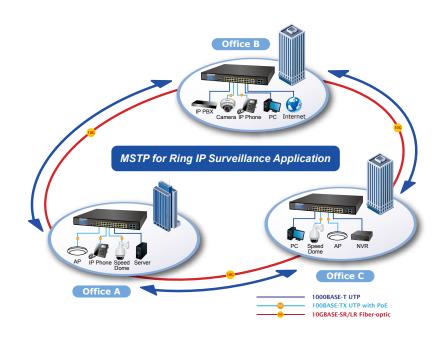
Ultra PoE Networking Solution

PLANET GS-5220-24UP4XV(R) and GS-5220-24UPL4XV(R) can easily build an ultra PoE networking solution on the cyber security system for the enterprises. For instance, it can work with the POS system and thin client to perform comprehensive security protection for today's businesses. The GS-5220-24UP4XV(R), GS-5220-24UPL4XV(R) and POE-171S/IPOE-171S Ultra PoE Splitter operate as a pair to provide the easiest way to power your Ethernet devices which need high power input. Receiving data and power from the GS-5220-24UP4XV(R) and GS-5220-24UPL4XV(R), the POE-171S/IPOE-171S separates digital data and power into several optional outputs (12V, 19V or 24V DC) to non-PoE devices such as laptops, thin client, POS system, PTZ (Pan, Tilt & Zoom) network cameras, PTZ speed dome, color touch-screen IP phones, multi-channel wireless LAN access points and other network devices at distance up to 100 meters.



Multiple Spanning Tree Protocol with PoE IP Office Solution for SMBs and Workgroups

The GS-5220-24UP4XV(R) and GS-5220-24UPL4XV(R) feature strong, rapid self-recovery capability to prevent interruptions and external intrusions. They incorporate Multiple Spanning Tree Protocol (802.1s MSTP) into customer's automation network to enhance system reliability and uptime. Adopting the IEEE 802.3af/802.3at/802.3bt Ultra PoE standard, the GS-5220-24UP4XV(R) and GS-5220-24UPL4XV(R) can directly connect with any IEEE 802.3at/ultra PoE end-nodes like PTZ (Pan, Tilt & Zoom) network cameras and speed dome cameras. The GS-5220-24UP4XV(R) and GS-5220-24UPL4XV(R) can easily help enterprises with the available network infrastructure to build wireless AP, IP camera and VoIP systems where power can be centrally-controlled.





Specifications

Product	GS-5220-24UP4XV	GS-5220-24UP4XVR	GS-5220-24UPL4XV	GS-5220-24UPL4XVR		
Hardware Specifications	30 0220 2401 4AV	33 0220 2401 4XVIX	00 0220 2401 L4XV	CC OZZO Z-TOT L-TXVIX		
Copper Ports	24 10/100/1000BASE-T RJ45	auto-MDI/MDI-X ports				
SFP+ Slots	4 10GBASE-SR/LR SFP+ inte	24 10/100/1000BASE-T RJ45 auto-MDI/MDI-X ports 4 10GBASE-SR/LR SFP+ interfaces (Port-25 to Port-28) Compatible with 1000BASE-SX/LX/BX SFP transceiver				
Console	1 x RS232-to-RJ45 serial port (115200, 8, N, 1)					
Switch Architecture	Store-and-Forward					
Switch Fabric	128Gbps/non-blocking					
Throughput	95.23Mpps@64Bytes					
Address Table	16K entries, automatic source	address learning and aging				
Shared Data Buffer	32M bits					
Flow Control	IEEE 802.3x pause frame for f Back pressure for half-duplex	IEEE 802.3x pause frame for full-duplex Back pressure for half-duplex				
Jumbo Frame	10K bytes	10K bytes				
Reset Button	< 5 sec: System reboot > 5 sec: Factory default					
Dimensions (W x D x H)	440 x 300 x 56 mm, 1.25U hei	ght				
Weight	4635g	4675g	5339g	5439g		
Power Consumption	Max. 488 watts/1665.13 BTU	AC: Max. 488 watts/ 1665.13 BTU DC: Max. 36.6 watts/ 124.88 BTU	Max. 723 watts/2466.98 BTU	AC: Max. 723 watts/ 2466.98 BTU DC: Max. 36.6 watts/ 124.88 BTU		
Power Requirements – AC	AC 100~240V, 50/60Hz, 7A	AC 100~240V, 50/60Hz, 7A	AC 100~240V, 50/60Hz, 7A	AC 100~240V, 50/60Hz, 7A		
Power Requirements – DC		DC 36~60V, 2A		DC 36~60V, 2A		
ESD Protection	6KV DC					
Fan	3 smart fan					
	Ethernet Interfaces (Port-1 to 1000 LNK/ACT (Green), 10/	bt PoE (Green), af/at PoE (Orange) Ethernet Interfaces (Port-1 to Port-24): 1000 LNK/ACT (Green), 10/100 LNK/ACT (Orange) 1/10G SFP+ Interfaces (Port-25 to Port-28): 1G (Green), 10G (Orange)				
Power over Ethernet						
PoE Standard	IEEE 802.3af/802.3at/802.3bt	Ultra PoE PSE				
PoE Power Supply Type	End-span/Mid-span/UPoE					
PoE Power Output	Per port 54V DC, 75 watts (ma	ax.)	Per port 52V DC, 75 watts (ma	x.)		
Power Pin Assignment	End-span: 1/2(-), 3/6(+) Mid-span: 4/5(+), 7/8(-) UPoE: 1/2(-), 3/6(+),4/5(+), 7/8	(-)				
PoE Power Budget	400 watts (max.)			600 watts (max.)		
PoE Ability PD @ 15 watts	24 units		24 units			
PoE Ability PD @ 30 watts	13 units	13 units		20 units		
PoE Ability PD @ 60 watts	6 units		10 units			
Layer 2 Management Functions						
Port Configuration	Port disable/enable Auto-negotiation 10/100/1000 Flow control disable/enable	Mbps full and half duplex mode	selection			
Port Status		Display each port's speed duplex mode, link status, flow control status, auto-negotiation status, trunk status				
Port Mirroring	TX/RX/Both Many-to-1 monitor					
VLAN	802.1Q tagged based VLAN Q-in-Q tunneling Private VLAN Edge (PVE) MAC-based VLAN Protocol-based VLAN Voice VLAN MVR (Multicast VLAN registra					

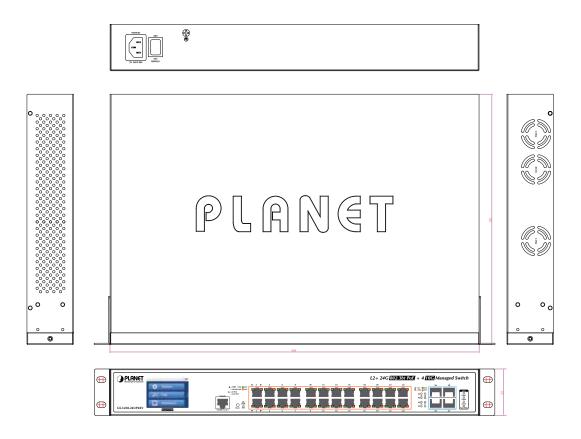


Link Aggregation Link Link Link Link Link Link Link Link			
IEEE 80.2 to National Spanning Tree Protocol (MSTP)	Link Aggregation		
Secure Management Interfaces	Spanning Tree Protocol	IEEE 802.1w Rapid Spanning Tree Protocol (RSTP)	
MLD Snooping MLD (v1/v2) snooping, up to 255 multicast groups Massed ACL/MAC-based ACL Por port bandwidth control Impress 100Kbps-1000Mbps Egress: 100Kbps-1000Mbps Routing Protocols Max. 8 VLAN interfaces Max	QoS	8-level priority for switching: - Port number - 802.1p priority - 802.1Q VLAN tag	
Access Control List IP-based ACL/MAC-based ACL Up to 256 entries Bandwidth Control Bandwidth Control Per port bandwidth control Ingress: 100Kbps-1000Mbps Egress: 100Kbps-100Mbps Egress: 100Kbps-10Mbps Egress: 100Kbps-100Mbps Egress: 100Kbps-100M	IGMP Snooping		
Bandwidth Control legses: 100Kbps-1000Mbps Egress: 100Kbps-100Mbps Egress: 100Kbps-100Mbps Egress: 100Kbps-100Mbps Egress: 100Kbps-100Mbps Egress:	MLD Snooping		
Layer 3 Functions Ingress: 100Kbps-100Mbps	Access Control List		
Pinterfaces Max. 8 VLAN interfaces Routing Table Max. 32 routing entries	Bandwidth Control	Ingress: 100Kbps~1000Mbps	
Routing Table Max. 32 routing entries Routing Protocols IPV4 software static routing IPV4 software static routing IPV6 software static routing Management Manageme	Layer 3 Functions		
Routing Protocols IP-4 software static routing IP-6 software static routing IP-6 software static routing Management Management Interfaces Console: Telnet; Web browser; SNMP v1, v2c; 2.4-inch color LCD touch screen Secure Management Interfaces SSH, SSL, SNMP v3 RFC 2131 MIB-II RFC 1493 Bridge MIB RFC 2863 IF-MIB RFC 2863 IF-MIB RFC 2863 IF-MIB RFC 2863 IIF-MIB RFC 2865 IIF-MI	IP Interfaces	Max. 8 VLAN interfaces	
Management Interfaces Secure Management Interfaces Secure Management Interfaces Secure Management Interfaces SSH, SSL, SMMP v3 RFC 1213 MIB-II RFC 1493 Bridge MIB RFC 1493 Bridge MIB RFC 1493 Bridge MIB RFC 1493 Bridge MIB RFC 2863 In-MIB RFC 2933 IGMP-STD-MIB RFC 2863 Interface MIB RFC 2865 Ether-Like MIB RFC 2865 Ether-Like MIB RFC 2819 RMON MIB (Groups 1, 2, 3 and 9) RFC 2819 RMON MIB (Groups 1, 2, 3 and 9) RFC 2737 Entity MIB 2737 Entity MIB RFC 2737 Entity MIB RFC 2737 Entity MIB RFC 2737	Routing Table	Max. 32 routing entries	
Basic Management Interfaces Secure Management Interfaces SSH, SSL, SNMP v3 RFC 1213 MIB-II RFC 1493 Bridge MIB RFC 2863 IF-MIB RFC 2863 IF-MIB RFC 2863 II-MIB RFC 2863 II-MIB RFC 2863 Interface MIB RFC 2819 RMON MIB (Groups 1, 2, 3 and 9) RFC 2737 Entity MIB Standards Conformance Regulatory Compliance FCC Part 15 Class A, CE IEEE 802.31 10BASE-T IEEE 802.31 10BASE-TX IEEE 802.31 10BASE-TX IEEE 802.32 along basic 1000T IEEE 802.33 Interface MIB RFC 30.34 Interface MIB RFC 30.34 Interface MIB RFC 30.34 Interface MIB RFC 30.34 Interface MIB RFC 40.34 Interface MIB RFC	Routing Protocols		
Secure Management Interfaces	Management		
RFC 1213 MIB-II RFC 1493 Bridge MIB RFC 1643 Ethernet MIB RFC 1643 Ethernet MIB RFC 2663 IF-MIB RFC 2663 IF-	Basic Management Interfaces	Console; Telnet; Web browser; SNMP v1, v2c; 2.4-inch color	LCD touch screen
RFC 1493 Bridge MIB RFC 2863 Iterface MIB RFC 2892 IP FORWARD MIB (Groups 1, 2, 3 and 9) RFC 2892 IP FORWARD MIB (BEE 802 13 P MIB RFC 4836 MAU-MIB REE 802 13 P MIB RFC 4836 MAU-MIB RFC 4836 M	Secure Management Interfaces	SSH, SSL, SNMP v3	
Regulatory Compliance FCC Part 15 Class A, CE IEEE 802.3 10BASE-T IEEE 802.3 10DBASE-TX/100BASE-FX IEEE 802.3 10DBASE-TX/100BASE-FX IEEE 802.3 3ab Gigabit SX/LX IEEE 802.3 ab Gigabit 1000T IEEE 802.3 3ab	SNMP MIBs	RFC 1493 Bridge MIB RFC 1643 Ethernet MIB RFC 2863 Interface MIB RFC 2665 Ether-Like MIB RFC 2819 RMON MIB (Groups 1, 2, 3 and 9)	RFC 2863 IF-MIB RFC 2933 IGMP-STD-MIB RFC 3411 SNMP-Frameworks-MIB RFC 4292 IP Forward MIB RFC 4293 IP MIB RFC 4836 MAU-MIB IEEE 802.1X PAE
IEEE 802.10 VLAN tagging IEEE 802.1x Port Authentication Network Control IEEE 802.3x 10BASE-T IEEE 802.3x 10BASE-TX/100BASE-FX IEEE 802.3x 10BASE-TX/10BASE-	Standards Conformance		
IEEE 802.10 VLAN tagging IEEE 802.1x Port Authentication Network Control IEEE 802.3x 100BASE-T IEEE 802.3x 100BASE-TX/100BASE-FX IEEE 802.3x 100BASE-TX/100	Regulatory Compliance	FCC Part 15 Class A, CE	
Operating Temperature: 0 ~ 50 degrees C Relative Humidity: 5 ~ 95% (non-condensing) Temperature: -10 ~ 70 degrees C	Standards Compliance	IEEE 802.3 10BASE-T IEEE 802.3u 100BASE-TX/100BASE-FX IEEE 802.3z Gigabit SX/LX IEEE 802.3ab Gigabit 1000T IEEE 802.3ae 10Gb/s Ethernet IEEE 802.3x flow control and back pressure IEEE 802.3ad port trunk with LACP IEEE 802.1D Spanning Tree Protocol IEEE 802.1w Rapid Spanning Tree Protocol IEEE 802.1s Multiple Spanning Tree Protocol	IEEE 802.1x Port Authentication Network Control IEEE 802.1ab LLDP IEEE 802.3af Power over Ethernet IEEE 802.3at Power over Ethernet Plus IEEE 802.3bt 4-pair Power over Ethernet RFC 768 UDP RFC 793 TFTP RFC 791 IP RFC 791 IP RFC 792 ICMP RFC 2068 HTTP RFC 1112 IGMP v1 RFC 2236 IGMP v2 RFC 3376 IGMP v3 RFC 2710 MLD v1
Relative Humidity: 5 ~ 95% (non-condensing) Temperature: -10 ~ 70 degrees C	Environment		
	Operating		
	Storage		




Drawing

• GS-5220-24UP(L)4XV



• GS-5220-24UP(L)4XVR





Ordering Information

GS-5220-24UP4XV	L2+ 24-Port 10/100/1000T Ultra PoE + 4-Port 10G SFP+ Managed Switch with LCD Touch Screen (400W)
GS-5220-24UP4XVR	L2+ 24-Port 10/100/1000T Ultra PoE + 4-Port 10G SFP+ Managed Switch with LCD Touch Screen and Redundant Power (400W)
GS-5220-24UPL4XV	L2+ 24-Port 10/100/1000T Ultra PoE + 4-Port 10G SFP+ Managed Switch with LCD Touch Screen (600W)
GS-5220-24UPL4XVR	L2+ 24-Port 10/100/1000T Ultra PoE + 4-Port 10G SFP+ Managed Switch with LCD Touch Screen and Redundant Power (600W)

Available 10Gbps Modules

CB-DASFP-0.5M	10G SFP+ Directly-attached Copper Cable (0.5m in length)
CB-DASFP-2M	10G SFP+ Directly-attached Copper Cable (2m in length)
MTB-SR	10GBASE-SR mini-GBIC module - 300m
MTB-LR	10GBASE-LR mini-GBIC module – 10km
MTB-LA20	10GBASE-LX (WDM,TX:1270nm) mini-GBIC module - 20km
MTB-LB20	10GBASE-LX (WDM,TX:1330nm) mini-GBIC module - 20km
MTB-LA40	10GBASE-LX (WDM,TX:1270nm) mini-GBIC module - 40km
MTB-LB40	10GBASE-LX (WDM,TX:1330nm) mini-GBIC module - 40km
MTB-LA60	10GBASE-LX (WDM,TX:1270nm) mini-GBIC module - 60km
MTB-LB60	10GBASE-LX (WDM,TX:1330nm) mini-GBIC module - 60km

Available 1000Mbps Modules

MGB-GT	SFP-Port 1000BASE-T Module
MGB-SX	SFP-Port 1000BASE-SX mini-GBIC module - 220/550m
MGB-LX	SFP-Port 1000BASE-LX mini-GBIC module - 10km
MGB-L30	SFP-Port 1000BASE-LX mini-GBIC module - 30km
MGB-L50	SFP-Port 1000BASE-LX mini-GBIC module - 50km
MGB-L70	SFP-Port 1000BASE-LX mini-GBIC module - 70km
MGB-L120	SFP-Port 1000BASE-LX mini-GBIC module - 120km
MGB-LA10	SFP-Port 1000BASE-LX (WDM,TX:1310nm) mini-GBIC module - 10km
MGB-LB10	SFP-Port 1000BASE-LX (WDM,TX:1550nm) mini-GBIC module - 10km
MGB-LA20	SFP-Port 1000BASE-LX (WDM,TX:1310nm) mini-GBIC module - 20km
MGB-LB20	SFP-Port 1000BASE-LX (WDM,TX:1550nm) mini-GBIC module - 20km
MGB-LA40	SFP-Port 1000BASE-LX (WDM,TX:1310nm) mini-GBIC module - 40km
MGB-LB40	SFP-Port 1000BASE-LX (WDM,TX:1550nm) mini-GBIC module - 40km

Tel: 886-2-2219-9518 Email: sales@planet.com.tw Fax: 886-2-2219-9528 www.planet.com.tw

